

# Informed Consent Toolkit

Strategies to Make Informed Consent Truly Informed

Terry Davis, Ph.D.
Connie Arnold, Ph.D.
Geoff Lucas, MPP

## **Table of Contents**

Introduction	3
The Balance Challenge in Writing Consent Forms: Considering Both IRB and Patients	4
Tips from a Friendly IRB	5
Community Surveys Indicate Patients Want	6
Write in Plain Language	7
Study-Centered vs. Patient-Centered Titles	8
Complex vs. To-The-Point Sentence	9
Plain Language vs. Complex Language	10
Plain Language = Understandable Language	11
Plain Language Thesaurus	12
Plain Language Checklist	14
Improve Reading Ease	15
Make Key Messages Easy to Pick Up: Get to the Point	16
Clear vs. Buried Message	17
Avoid Information Overload	18
To-The-Point vs. Overloaded	19
Check Reading Level – Aim for 8th Grade	20
Estimate Reading Grade Level	21
A Fun Way to Spot Difficult Words	22
Illustrations Aid Reading Ease	23
Is Tone Bureaucratic or Patient-Centered?	24
Checklist to Improve Reading Ease	25
Design a Clean Layout	26
Which Page Will You More Likely Read?	27
Bullets, Lists, and Less Text	28
Misuse vs. Proper Use of Bullets	29

	30
Improve Risk Communication	31
More Risk Communication Tips	32
Use Pictographs and Other Visual Aids	33
Risk Communication Checklist	34
Pilot Test Your Draft	35
Steps to Improve Consent Process	36
Prepare for Consenting Process	37
Communication is Key	38
Confirm Understanding	39
Teach Back is Effective	40
Teach Back Checklist	42
Consent Checklist	43
Summary	44
Resources	45
Appendix	
	46
Appendix	<b>46</b> 46
Appendix  Federally Required "Elements of Consent"	46 46
Appendix	46 46 48
Appendix  Federally Required "Elements of Consent"  Current Challenges & Culture Shifts  The Problem with Consent Forms.	464849
Appendix  Federally Required "Elements of Consent"  Current Challenges & Culture Shifts  The Problem with Consent Forms.  Why Consider Literacy?	46 48 49 50
Appendix  Federally Required "Elements of Consent"  Current Challenges & Culture Shifts  The Problem with Consent Forms.  Why Consider Literacy?  Literacy Rates by Parish	46 48 49 50

## Introduction

## This toolkit gives you:

- Easy steps to improve the reading ease of consent forms
- Lots of examples "mini templates"
- Plain language thesaurus
- "Best practices" to improve consent discussion
- Realistic tips on working with IRBs and HRPPs
- Resources

This toolkit gets to the point in helping you write forms that will improve patient understanding and satisfaction.



# The Balance Challenge in Writing Consent Forms: Considering Both IRB and Patients

- Identify IRB requirements what do IRBs look for?
- What templates/standard wording is required?
- What can be simplified?
- What is your key message?
- What information do patients need and want?
- Consider how literacy, motivation, attention, and distractions may affect patient comprehension



CDC. CDC Clear Communication Index. May 2013,

http://www.cdc.gov/healthliteracy/pdf/clear-communication-user-guide.pdf

Image from www.computerclipart.com

## Tips from a Friendly IRB

- Be sure you understand your protocol and the type of research you are doing **before** you write the consent document
- Be sure details in your consent form matches the details in your protocol
- Consent requirements differ based on type of research, funding, population, sites, etc.
- Requirements differ in minimal risk studies and those with greater than minimal risk

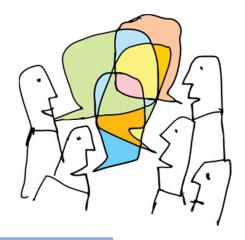


There is no such thing as 'one size fits all' when putting together a consent document

Image from <a href="http://www.greenrooftechnology.com/green-roof-blog/one-size-fits-all">http://www.greenrooftechnology.com/green-roof-blog/one-size-fits-all</a>

# Community Surveys Indicate Patients Want

- Forms with large print, plain language, pictures, and summaries
- Key points discussed, not read to them
- One-on-one discussions perhaps more than one meeting
- Group meetings when appropriate



Patients do not want forms read to them.

# **Write in Plain** Language

- Create patient-centered titles
- Use short, simple, direct sentences
- Use familiar words
- Define medical, legal, or scientific words
- Use consistent terms throughout the form
- Avoid abbreviations and acronyms
- Avoid words with 3 or more syllables (if possible)

The templates and thesaurus on the following pages offer specific examples.

The consent form should be in the patient's preferred language. Note this must also be approved by the IRB.

# Study-Centered vs. Patient-Centered Titles

## **Study-Centered Title**

Phase III Comparison of Combination Chemotherapy (CAF) & Chemohormonal Therapy (CAF + Zoladex and Tamoxifen) in Premenopausal Women with Axillary-Node Positive. Receptor-Positive Breast Cancer. Intergroup.

VS.

## **Patient-Centered Title**

Breast Cancer. You Can Help Your Doctors Find Better Treatments.

## Complex vs. To-The-Point Sentence

## **Complex Sentence**

The goal of the tissue bank or repository is to support the LSUHSC-S Dept. of Surgery research in order to improve our understanding of those molecular factors that contribute to cancer and that may lead to prevention, early detection, and cure.

(41 words)

VS.

## **To-The-Point Sentence**

The goal of this research is to learn what makes cells turn into cancer.

(14 words)

## Plain Language vs. Complex Language

## <u>Unnecessarily Complicated</u> <u>Language, Long Sentence</u>

You have been selected as a possible participant in this study because you have a moderate to very-high risk pulmonary embolism, and it is not known if retrievable vena cava filters reduce mortality or reduce recurrence of nonfatal pulmonary embolism or if complications of vena cava filters outweigh the benefits in such patients.

(54 word sentence)

VS.

## <u>Plain Language, Medical Terms</u> Defined, Shorter Sentence

You are invited to be in the study because you have had a pulmonary embolism (clot that goes from your legs to your lungs).

(24 word sentence)

## Plain Language = Understandable Language

## <u>Unnecessarily Complicated</u> <u>Language</u>

In order to draw statistical conclusions about the study, data from your medical records may be shared among researchers and research staff involved in the study, both here at our hospital and with other members of the collaborative group.

(39 words)

VS.

## Plain Language, Shorter Sentence

In order to get results about the study, your medical records may be shared among the research staff.

(18 words)

## Plain Language Thesaurus

<u>Original</u> <u>Better</u>

Abdomen Stomach, belly

Abrasion Cut, scratch, scrape

Acute Sudden start, quick

Adhere Stick, follow

Adverse events Bad side effect, bad reaction

Alternative procedure Other choices

Authorize Give your OK in writing

Benefit Will being in this study help me

Cardiologist Heart doctor

Central Nervous System Brain and spinal cord

Clinical trial Research study

Control Group People not getting the new treatment

Determine Decide, find out

Disclosure Allows us to tell others about

information that you give to us

Equilibrium Balance

Gastric Relating to the stomach

Ingest Eat or drink

Mean (statistical) Average (statistical)

Notify Tell us

AHRQ, 2008

<u>Original</u> <u>Better</u>

Obtain Get, get a copy

Participate Join

Pharmaceutical Drug

Placebo A pretend drug or treatment, sugar pill

Principal Investigator (PI) Head researcher in charge of study

Protocol Plan for a research study

Procedure Way of doing things

Pulmonary Relating to the lungs

Randomized Selected by chance

Replicable Can be done again

Retain Keep

Satisfactory Okay, fine, good

Sustain Keep going

Symptomatic Having symptoms

Systemic Whole body

Therapy Treatment

Voluntary Participation It's your choice to be in this study

Withdrawal from the study You can leave the study

## For more helpful word substitutions visit this

site:

http://hospitals.unm.edu/dei/documents/ plain\_language\_thesaurus.pdf

AHRQ, 2008

## Plain Language Checklist

Create patient-centered title
Use short, simple, direct sentences
Use familiar words
Define medical, legal, or scientific words
Use consistent terms throughout the form
Avoid abbreviations and acronyms
Avoid words with 3 or more syllables (if possible)

# Improve Reading Ease

- Make key messages easy to pick out
- Get to the point avoid information overload
- Aim for 8<sup>th</sup> grade reading level (or lower)
- Use illustrations if appropriate
- Use personal pronouns (I, you)
- Use active (not passive) voice
  - o "your signature" vs "signature of patient"
- Attend to tone

The templates and examples on the following pages give examples.

Attend to tone — Use a respectful, conversational tone.
Consider the patient's emotional response to messages and certain words.

## Make Key Messages Easy to Pick Up: Get to the Point

 Use white space, **bold**, <u>underline</u>, and italicize

We are asking you to be in a research study.

You do not have to be in the study.

You can quit at any time.

Your choice will not change your medical care in any way.

Please take as much time as you need to make your choice.

- "Lump and clump" information
  - Use sub-headings

#### About this document

This document tells you about the study. If you decide to be in the study and to let us use and report on health information about you:

- You will sign the document, and
- We will give you a copy of the document to take home.

#### What is the goal of the study?

We want to learn if we can improve health care for people with [condition]. We are asking people like you who have [condition] to help us.

## Clear vs. Buried Message

## **Buried**

The goal of the tissue bank or repository is to support the LSUHSC-S Dept. of Surgery research in order to improve our understanding of those molecular factors that contribute to cancer and that may lead to prevention, early detection, and cure.

VS.

## <u>Clear</u>

The goal of this research is to learn what makes cells turn into cancer.

## **Avoid Information Overload**

## **Too Much Text (19 lines)**

Researchers at X hope to learn what effects, good and/or bad, abiraterone acetate has on you and your prostate cancer. The effect of the prostate cancer will be measured by a blood test (prostatic specific antigen or PSA). You are being asked to take part in this study because you have prostate cancer that is only partially responding to hormone therapy. Abiraterone acetate is a hormonal tablet that has been approved by the Food and Drug Administration (FDA) for more advanced prostate cancer patients who have received chemotherapy. It is considered investigational for your type of prostate cancer. We will be looking to see if abiraterone acetate improves the effectiveness of standard hormonal shots or injections. (The prostate specific antigen (PSA) is a blood test used in prostate cancer screening and also to follow prostate cancer. In this study, we will follow your PSA level to help determine if abiraterone acetate is beneficial. The main goal of this study is to see if abiraterone acetate with prednisone reduces PSA.

VS.

## Shorter Text (5 lines)

You're being asked to be in the study because you have prostate cancer which has not totally responded to hormone therapy. The goal of this study is to test whether adding another hormone pill, abiraterone acetate, will work better. We will use blood tests to see if this works.

## To-The-Point vs. Overloaded

## **Overloaded Sentence**

The purpose of this study is to try to understand if production of BK virus, JC virus, Merkel Cell Polyomavirus, and Cytomegalovirus vary with hormonal changes during the female menstrual cycle. The study will also test your immune response to BK virus, JC virus, Merkel Cell Polyomavirus, and Cytomegalovirus, if present, and measure hormone levels in urine for correlation with your menstrual cycle.

VS.

## **To-The-Point Sentence**

The purpose of the study is to find out more about how the body controls BK virus.

# Check Reading Level – Aim for 8th Grade

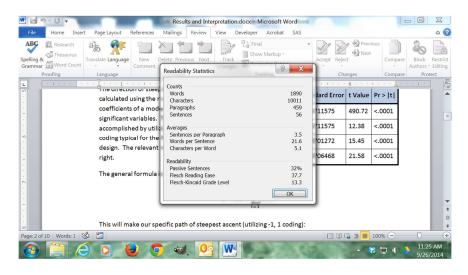
Average <u>education level</u> of U.S. adults ≥ 12<sup>th</sup> grade yet average <u>reading level</u> is ~ 8<sup>th</sup> grade



Remember reading level is the **tip** of the iceberg in developing good materials.

## Estimate Reading Grade Level

- Flesch-Kincaid is an easy tool
- Readability statistics on Microsoft 2007 and 2010
  - o Go to 'File' Tab; select 'Options'
  - Click on 'Proofing'
  - Check 'Show Readability Statistics'
  - o Go to 'Review' Tab
  - Select 'Spelling & Grammar'
  - Readability statistics will show after spelling has been checked



## A Fun Way to Spot Difficult Words


- Vocabulary Profiler color codes words in English
- 1000 most frequently used words (K1) (Blue)
- Second 1000 frequently used words (K2) (Green)
- Academic words frequently used in academic texts (AWL) (Yellow)
- Words which are not found on the other lists (off list) (Red)



archers at hope to learn if adding at ta ptin to standard treatment rapy for early stage hernumber low r from returning tas apy because it targets the tumor cells by hernumber protein on the surface of the II to slow down or stop o b is a standard treatment for h er in this study tr l because it has not been studied for use in treating hernumber lov cancer studies that already have been done w trastuzumab focused on breast cancers that were strongly hernumber positive however in some of these studies tumor samples were checked in a central ory to confirm the hernumber testing results that were thought to be number positive were actually hernumber low the earchers then looked at the results of treatment in s with hernumber low tumors they found that umab seemed to have benefit in keeping the cer from returning even when the hernumb were in the normal range the number study is being done to learn more about trastuzumab or treat

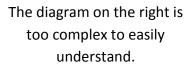
## **Illustrations Aid Reading Ease**

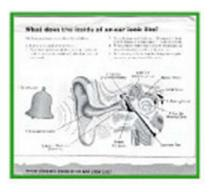
- Pictures can help explain text
- Pictures need to be realistic, familiar, and likely to be understood at a glance
- Locate them next to relevant text
- Place descriptive captions under images
- Color appeals to readers



Electrocardiogram (ECG)

The electrocardiogram (ECG, EKG) uses sensors on a person's body to find out about how a person's heart is working.





## Is Tone Bureaucratic or Patient-Centered?

#### Does the document...

- Focus on the study and also consider the patient?
- Have a respectful, conversational tone?
- Address the reader (use personal pronouns)?

#### What is a consent form?

- · It tells you about a study we want to do.
- · It tells you how you can help.
- · It asks you if you will help us.

#### Why are we doing this study?

 We want to find the best way to treat your kind of breast cancer.

#### Why me?

 You can be in this study because you have had cancer in your breast that has spread to other places in your body.

## Checklist to Improve Reading Ease

Make key messages easy to pick out

- Use white space, **bold**, <u>underline</u>, *italicize* words
- Use bullet points
- Use sub-headings

Get to the point – avoid information overload

- Message is clear, not buried
- Limit passages to 4 or 5 lines

Aim for 8<sup>th</sup> grade reading level (or lower)

Use illustrations if appropriate

Create boxes for important points

Attend to tone

Use active (not passive) voice

# Design a Clean Layout

- Simple headers or questions
- White space
- Bullets, lists
- Bolding
- Short sentences
- Break text info into manageable chunks
  - o "lump & clump"
- Use at least 12 point font
- Select easy to read font style
  - o Times New Roman, Arial

#### What is informed consent?

- · It is an agreement to take part in a study.
- The research staff will help you with this consent form.
- It gives you facts about the research study so you can decide if you want to take part or not.
- The form will explain the study, tests or procedures you may receive and the benefits and risks.
- · It also tells you your rights as a research volunteer.

#### Why are you being invited to take part in a research study?

You are invited to be in the study because you have had a pulmonary embolism (clot that
goes from your legs to your lungs).

#### What are your rights?

- · You can choose whether you want to be in the study or not.
- You can ask all the questions you want. Feel free to ask the research staff to explain the study to help you decide if you want to participate.
- If you choose not to be in the study you will not be penalized. It will not affect your health care.
- · You can agree to be in the study and then change your mind later.
- After the study begins, we will give you any new information that we learn about the research. Then you can decide if you want to continue being in the study.

## Which Page Will You More Likely Read?

#### DEFINITION OF CONSENT FORM

This consent form gives detailed information about the research study which you will be able to discuss with your doctor. It is not meant to frighten or alarm you; it is an effort to make you better informed in order for you to make a decision as to whether or not you wish to participate. This process is known as informed consent.

This is a research study. A research study includes only patients who choose to take part. Please take time to make your decision. However, before you agree to take part, you must understand the statements in this informed consent document. After that, please ask all the questions you want, especially to help you understand completely what will happen if you take part in this study. You will be told of any important new information about the antibiotics used in this study which could change your decision to take part in this study.

Your doctor has diagnosed you with a skin infection. Skin infections happen when your skin is infected with germs called bacteria. Symptoms of a skin infection may include discharge ("pus") from the skin, warmth, pain, tenderness, redness, swelling, and/or fever. The standard treatment for many skin infections is antibiotic drugs.

Therefore, you should immediately inform the study doctor or staff if you have a history of allergies or problems when taking any antibiotics or other medications.

Your doctor has decided that you vein to treat your infection. The a into your vein.

#### What else do I need to know?

- · Some side effects will stop when you finish treatment.
  - Your hair will grow back.
  - Your stomach won't be upset.
- Some side effects might last forever.
- · You must not get pregnant while you are getting treatment.
- · You must not take birth control pills.
- · If your treatment does not work, your doctor may change it.
- There is a very small chance that a side effect could cause death.

#### What good can come of this?

- · If your treatment works, it may:
  - Keep your cancer from coming back.
  - Make it a longer time before your cancer comes back.
  - Give you a longer life.
  - Help you to feel better.

## Bullets, Lists, and Less Text

Monitoring Board. If there appears to be a clear advantage of filters plus anticoagulants or nominaring counts. It merie appears to be a ceer advantage or illners plus anticoagulants or anticoagulants without filters, or if there appears to be unwarranted risk from filters, the study will be discontinued. Unless that happers, results of the investigation will not be known by participating participating participating participating values and the results will be published, which usually takes another year. You will not be identified in the publication. We will furnish you with a copy of the publication if you ask for a copy when they

#### 4. POTENTIAL BENEFITS:

4. POTENTIAL BENEFITS:
The potential benefits to you for taking part in this study are that if randomly selected to receive a retrievable vena cave filter in addition to anticoagulants, the filter may save your life by preventing a recurrent pulmonary embolism, or if any prevent a recurrent nonfatal pulmonary embolism, which could have damaging effects. On the other hand, if randomly selected to receive anticoagularist without a filter, if may be that mortatily and the incidence of nonfatal pulmonary embolism are the same as in the patients who received filters, and you would be spared the risks of complications or filters and the disconfiort of filter insertion and retrieval.

In addition to a possible direct benefit to you, your participation in this study may contribute to the understanding of whether retrievable vena cava filters should be routinely inserted in the understanding of whether retirevable vena cava filters should be routinely inserted in patients with moderate to very-high risk plumonary embolism. If the risk reduction of the combination of death or recurrent nonflatal pulmonary embolisms is lowered from 20% to 15.6% the number of patients with pulmonary embolism who would de or suffer nonflatal recurrence in one year would decrease in United States from 25,480 to 20,550. Therefore, 5,600 patients yearly in United States would benefit from a reduced mortality or reduced illness from nonflatal recurrence of pulmonary embolism.

#### 5. POTENTIAL RISKS

5. POTENTIAL RISKS
Pulmonary emblosim carries risks. The usual symptom is shortness of breath that can occur at rest or only during exertion. In most patients, the clots in the arteries of the lung dissolve by natural processes, and the patients recover high, in some patients, however, some or most of the clots in the arteries of the lung fail to dissolve. Such patients them may have continuing shortness of breath at rest of vulning exertion. Some patients during a recurrence of pulmonary emblosim despite treatment with articosogularite (blood thinners) or plantage despite treatment with articosogularite (blood thinners) or plantage replantage the distinct of the clothess of intromodyle agents (cot assoving angue, recurrences or juminary emosition and assu-tutinet shortness of breath witch may or may not readely, depending on the extent to which the third property of the dissolving drupp) if administered. Clots in the arteries of the lung that fall to dissolve may lead to high blood pressure in the pulmonary arteries. This could lead to heart failure or death, if pulmonary embolism is massive (large clots in major branches of the arteries of the lung), the patient could det from the effects of the clots. In this investigation we will determine if retrievable vena cava filters reduce the incidence of recurrent nonfatal or fatal pulmonary

The potential risks of participating i also relate to failure to insert filters against filters.

#### What else do I need to know?

- · Some side effects will stop when you finish treatment.
  - Your hair will grow back.
  - Your stomach won't be upset.
- Some side effects might last forever.
- · You must not get pregnant while you are getting treatment.
- · You must not take birth control pills.
- · If your treatment does not work, your doctor may change it.
- · There is a very small chance that a side effect could cause

#### What good can come of this?

- · If your treatment works, it may:
  - Keep your cancer from coming back.
  - Make it a longer time before your cancer comes back.
  - Give you a longer life.
  - Help you to feel better.

## Misuse vs. Proper Use of Bullets

The results of this study will be published and presented at professional meetings, but the identities of all research participants will remain anonymous.

#### 7. YOUR RIGHTS TO PARTICIPATE, SAY NO, OR WITHDRAW

- Participation is voluntary. Refusal to participate will involve no penalty or loss of benefits to which you are otherwise entitled. You may discontinue participation at any time without penalty or loss of benefits to which you are otherwise entitled.
- You have the right to say no.
- You may change your mind at any time and withdraw.
- · You may choose not to answer specific questions or to stop participating at any time.
  - Choosing not to participate or withdrawing from this study will not make any difference in the quality of any treatment you may receive.
  - Whether you choose to participate or not will have no affect on your evaluation or medical care.
  - You will be told of any significant findings that develop during the course of the study that may influence your willingness to continue to participate in the research.
  - If you decide to withdraw from the investigation, you should continue treatment with anticoagulants until your physician indicates that they can be safely discontinued. If you

were randomly s as he/she believ continue anticos Failure to appro severe swelling potential risks) a appropriate time

Treating physicians filter. In that event, the study) as necess

#### Risks of x-ray contrast

- When the radiologist puts the filter in and takes it out he will inject a dye (radiographic contrast material) to see the vein. Allergic reactions to the dye are rare (less than 1 out of 100 times).
- If you have kidney disease, the dye could damage your kidneys. We will do blood tests
  to check your kidneys before giving you the dye.

#### Risks of local anesthetic (numbing medicine)

- The radiologist will give you a shot of numbing medicine when he puts the filter in and takes it out.
- The risks of this medicine are numbness or tingling and nerve damage.
- · Allergic reactions could result in death. This is rare.

#### Risks of sedation

- When the filter is being put in your vein or taken out, the radiologist may to give you a
  medication to make you less anxious. It is possible to become too sedated and stop
  breathing. If this happens you would be put on the ventilator in the intensive care unit, or
  even the. This is rare.
- · Allergic reactions to the medicines could result in death. These are very rare.

#### What are the costs of being in the study?

- Since this study is comparing two treatments that are "usual care" for patients who have had a pulmonary embolism, we will bill your health insurance for costs of usual medical care.
- We will help you check with your health plan or insurance company to find out if they
  will cover the costs. Any deductibles or other costs that are not paid by your insurance
  will be your responsibility.
- If you do not have insurance and are unable to pay for the care you received in this study, we will cover of the costs for putting the filter in and taking it out.
- Under Medicare rules, we cannot pay costs unless you qualify for "indigent care."
- · Please talk with Dr. Walter for more information about your particular situation
- Being in this study may lead to added costs to you or your insurance company. Please ask about any added costs or potential insurance problems.

#### What are the benefits of taking part in this research? Will being in this study help you in any way?

- · We cannot promise any benefits to you or others for being in this study.
- If you are chosen to get a filter, it may reduce your risk of getting another pulmonary embolism.

# Don't Forget the Math

Percentages and probability are challenging for many adults



- Approximately <u>half</u> of U.S adults are unable to calculate a tip.
- 20% of college-educated adults don't know which is a higher risk 1%, 5%, or 10%

Kirsch IS, et al., *Adult Literacy in America*, 1993; Lipkus IM, et al., *Med Decis Making*, 2001

Image from brianfobi.com.

## **Improve Risk Communication**

#### Provide numeric likelihoods of risks and benefits.

- Describing risks solely with words such as, "You have a low chance of experiencing a side effect" has been proven ineffective
- Patients vary in their interpretations of what *low* and high risk are

#### State absolute risk, not relative risk

- Drug X could reduce your risk of breast cancer by 50% (Relative risk)
- Drug X could reduce your 5-year risk from 4% to 2% (Absolute risk)

Drug has same effect in both cases, but reporting the relative risk makes the drug sound more effective.

State absolute risk, not relative risk. Stating risk in relative terms can be misleading and imply unrealistic potential benefits.

## **More Risk Communication Tips**

## Keep denominators constant for comparisons.

 It is difficult for patients to compare treatments when different denominators are used (e.g., 1 in 1000 vs. 1 in 500)

#### Keep time frames constant.

 Use the same time frame when presenting risks and benefits

### Provide both positive and negative frames.

 6 of 10 men who have surgery to treat prostate cancer will be impotent. This means 4 of 10 will not

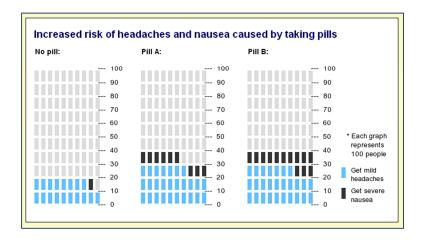
# Be careful how you communicate the meaning of important information.

 Describing information in terms of goodness or badness can affect people's risk perceptions

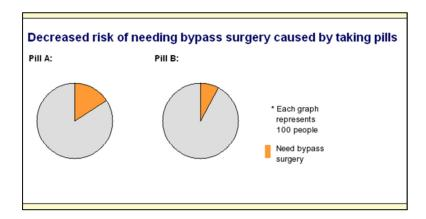


## Use Pictographs and Other Visual Aids

 Pictographs have been shown to be the best graphs for communicating both gist and verbatim knowledge

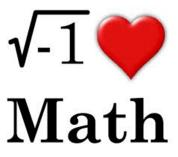


 BUT in our recent research, subjects with low literacy more easily understood pie graphs



## Risk Communication Checklist

Communicate risk in numeric form
Use absolute risk when possible
Keep denominators constant
Keep time frames constant
Give both positive and negative frames
Descriptions of risk and benefit are free of loaded meaning
Use graphs and visual aids when possible



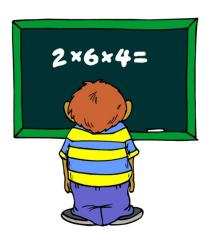


Image from <u>files.ogschool.org</u>. Image from <u>www.tjed.org</u>.

## Pilot Test Your Draft

- Ask for feedback from fellow researchers to limit jargon and increase comprehension
- Ask a friend probe for honest feedback
- Conduct individual interviews with patients reviewing specific sections



Tip: Pilot testing should be done for each language used.

# Steps to Improve Consent Process

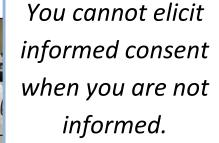
- Prepare know your study
- Allow sufficient time for session
- Arrange quiet, private space
- Let patient include family and friends
- Let patient take form home
- Slow down and connect with patient
- Communicate using everyday language and conversational tone
- "Walk" patient through the form
- Verify and document comprehension



#### **Prepare for Consenting Process**

- Schedule time to clearly understand study and be able to communicate it in a relaxed manner
- Practice role play with your P.I. and team.
   Get feedback to improve communication
- Pair with team member to consent several patients. The partner is there to help - adding missing points and later giving private feedback

Prepare a flip chart with pictures to aid discussion



#### Communication is Key

- Take a few minutes to connect with your patient
- Slow down allow enough time
- Speak in conversational manner use plain language and friendly tone
- Avoid bureaucratic, stuffy approach
- Use document to point out key message
- Consider what your words and body language might be signaling
- Listen to your patient
- Watch face and body language to gauge interest and comprehension



Tip: This link can aid with plain

language:

http://hospitals.unm.edu/dei/documents/plain\_language\_thesaurus.pdf

#### **Confirm Understanding**

Unless we confirm understanding, we don't know what patients comprehend (what's clear to your may not be clear to your patient!)

 Many patients are passive and don't ask questions or don't know what to ask

### Use teach back method after each section or two to confirm understanding

- Allow patients to consult the document when answering (purpose is to check comprehension not memory)
- Correct misunderstanding

Avoid asking:
Do you understand?
Do you have any questions?

#### Teach Back is Effective

Tell me in your own words...

#### **Goal of the Research and Protocol**

- "Why are we doing this research?" "What is the study about?"
- "What will you be doing if you agree to be in this study?"

#### **Benefits**

"Will being in this study help you in any way?"

#### **Risks**

- "Is there any way being in this study will be bad for you or hurt you?"
- "Can you tell me 2 risks of being in the study?"

#### Costs

- "Will being in this study cost you or your insurance company anything?"
- "Will you be paid to be in the study?"



#### **Voluntariness**

- "Can you decide you do not want to be in the study?"
- "Will that change the healthcare you receive?"

#### **Discontinuing Participation**

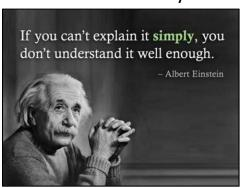
- "What should you do if you change your mind?"
- "What will happen to information we have gotten if you change your mind?"

#### **Privacy**

 "Who will be able to see the information you give us?"

#### **Contact Information**

 "What should you do if you have any questions or concerns about this study?"



#### Teach Back Checklist

Is the patient able to describe to you:

Their duties in regard to the research
Possible benefits
Costs
Risks of harm from participating
That participation is voluntary
That it will not affect their healthcare if they don't participate
What to do if they change their mind
What you will do with information you have gathered before they change their mind
Who will be able to see their information
Who to contact if they have questions about the study.

Patients who are not able to comprehend the study protocol despite repeated attempts to explain details should not be enrolled.

Tip: Use this checklist to document completion of teach back

### **Consent Checklist**

Can patients read and understand form?
Is it written in plain language?
Is it formatted for reading ease?
Is it too long?
Is information manageable (or overwhelming)?
What is plan for discussing information with patients?
Does form and consent discussion help patients make a decision about participation in the study?
Will IRB approve it?

### **Summary**

#### **Consent Document**

- Aim for <8<sup>th</sup> grade reading level
- Limit jargon use consistent terms
- State risk numerically use absolute risk
- Format for reading ease
- Pilot test with a few patients

#### **Consent Process**

- Connect with patient make it conversational
- Use teach back to confirm understanding
- Remember that participation is the patient's choice

#### IRB - Know Rules, Work Collegially

#### **Bottom Lines**

- The "culture" of informed consent is changing
- Time and preparation are key in developing forms and discussing them with patients
- IRB and HRPP can be help-mates

### Resources

The Agency for Healthcare Research and Quality (AHRQ)
 Informed Consent and Authorization Toolkit for Minimal Risk
 Research.

http://www.ahrq.gov/funding/policies/informedconsent/index.html

- First Clinical Research Glossary for Informed Consent:
  - o <a href="http://firstclinical.com/icfglossary/">http://firstclinical.com/icfglossary/</a>
  - o http://firstclinical.com/glossary/
- Doak CC, Doak LG, Root JH. Teaching Patients With Low Literacy Skills, 2<sup>nd</sup> ed., 1996
- Simply Put "A Guide for Creating Easy to Read Print Materials that your audience will be able to read and use." CDC 2007. http://www.cdc.gov/healthliteracy/pdf/Simply Put.pdf
- IOM Health Literacy Roundtable on Informed Consent July 28, 2014
- Thesaurus of simple terms and phrases for writing and speaking in plain language <a href="http://hospitals.unm.edu/dei/documents/plain language thesaurus.pdf">http://hospitals.unm.edu/dei/documents/plain language thesaurus.pdf</a>
- Office for Human Research Protections Informed Consent Checklist http://www.hhs.gov/ohrp/policy/consentckls.html
- Shalowitz DI, Miller FG. Journal of the American Medical Association. Disclosing Individual Results of Clinical Research: Implication of Respect for Participants. 2005; 294(6); 737-740. <a href="http://jama.jamanetwork.com/article.aspx?articleid=201351">http://jama.jamanetwork.com/article.aspx?articleid=201351</a>

### **Appendix**

## Federally Required "Elements of Consent"

Does the consent form:

State that this is research?

Explain why it is being done?

Tell the patients how long they will be in the study?

Describe what patients are supposed to do during the study?

Describe what parts are research, and what parts are not experimental?

Describe the risks/discomforts that are directly related to participating in the research?

Describe the potential benefits to participants/others reasonably expected during the research?

If needed, include clarification about availability of interpreters during consent process and during the study.

Describe the alternatives to being in the study?

State that participation is voluntary?

- Declining to be in the study will not affect their rights/benefits?
- They can stop at any time without losing rights/benefits?

Describe how records identifying the patient will be maintained (for how long, who will they be shared with, under what conditions)?

Describe what happens if the patient is injured due to participation in the research (more than minimal risk only), including compensation, treatments, etc., and who to call should it happen?

Who to call with questions and where to get additional information?

Who to call with questions about subject's rights?


Although not a requirement, you might include how patients will be informed of study results. This is key when conducting community-based participatory research.

#### **Current Challenges & Culture Shifts**

- There is growing regulatory oversight (purpose of IRBs and lawyers is to protect the rights and welfare of humans participating in research)
- Federal funding agencies concerned that patient comprehension is poor
- Consent 'culture' is shifting from persuading to teaching
- Clinical research is growing 2.3 million patients a year sign consent forms

No standard template for wording, formatting, or comprehension assessment

 Big data will bring new confidentiality concerns



Consent
will
demand
more time.

Cohn E, J of Nursing Scholarship, 2007

IOM 2014 Workshop on Informed Consent and Health Literacy: A Workshop
Image from www.cagle.com

#### The Problem with Consent Forms

- Too long, too complex, too much jargon
- Page density (lack of white space)
- IRBs do not consistently meet their own standards for readability
- Patients do not understand basic concepts being explained

#### **Good news:**

# Forms can be simplified more than commonly believed

#### Would you or your patients read this?

and if a resignation is not frequence in 2-76%. Acute pursonary embodium is often treated with various properties of the control of the cont

The treatment with articoopulants that you will receive is currently standard treatment. Treatment with a retrievable vene caves filter in addition to articoopulants is often used. This happens in about 15% of patients similar to you. Many physicians believe that filters may sav lives and reduce the incidence of recurrent nordials pulmonary embolism, but filters are not a standard therapy for pulmonary embolism of the severify that you have.

This is a Syear, 21-hospital study. Eligible patients are aged 21 years or other with acute primorary embolism who are at modern-eria to very high-ris of death. The study will randomly assign by a computational field of the coin 1600 eligible patients to receive a retire-val infection vera case will see and 1600 not to receive a filter. A posteria will receive an internal section of the control section of the

The aims of this trial are to 1) determine whether retrievable inferior vena cava filters reduce this of death or experiencing a new pulmonary embolam; 2) assess the safety of retrievable inferior vena cava filters during filter insertion, while inserted, and during retrieval and assess the balance of risks and benefits of retrievable inferior vena cava filters in patients with acute

pulmonary embolism.

If filters reduce mortality and symptomatic recurrent nonfatal pulmonary embolism by only 22% in moderate risk to very-high risk poistents, 5,800 patients yearly would benefit from lower mortality or a lower recurrence rate if filters were used routinely in this group. If not beneficial if the risks are too high, and the firthings lead physicians to refrain from inserting filters in moderate-risk to very-high risk patients, \$196.7 million yearly in filter-related costs would be saved and patients would be spanned the complications of unnecessary filter insertion.

How much time your participation will take: Participants will be carefully examined and asked questions, which may take 20 minutes.

#### Why Consider Literacy?

- Louisiana ranks 49<sup>th</sup> among states in literacy
- Patients rarely reveal difficulty reading

Patient education level is **not** a good indicator of literacy level.

 Adults commonly read 3 to 4 grades below last grade completed in school

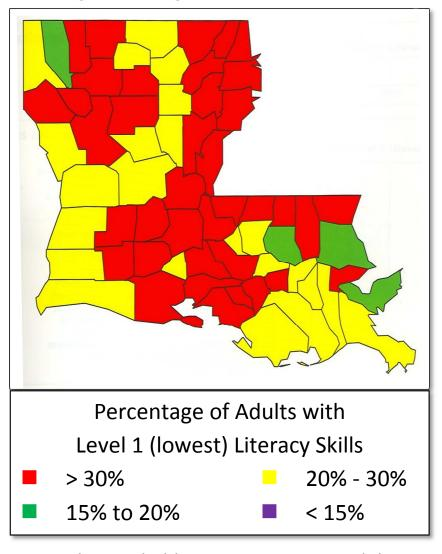
#### Statistics for adults who read at or below 5th grade level:

- 28% Baton Rouge
- 39% New Orleans
- 28% Shreveport

\*Rates are **double** for those with chronic disease, age > 65, low income, and minority groups

\*According to the National Assessment of Adult

#### Literacy Rates by Parish




National Household Survey, n = 26,000 adults scored on 5 levels; 1 = lowest

National Institute for Literacy. *The State of Literacy in America: Estimates at the Local, State, and National levels.* Washington, DC: USGPO; 1998

## Patients Prefer Simplified Consent Forms

 Patients with high education and income still prefer brief, simple, and easy to read materials.

User-friendly does not mean 'dumbed down.'



Simplifying forms is not rocket science, but harder and more tedious than it seems.

# Hidden Problems with Videos & Computer Programs

- Multimedia and computer-based consent have not improved comprehension
- Videos are often too long (limit to 2-4 minutes)
- Too much time with "talking heads"
- Need to show what will happen
- Visuals can be too scientific, complex
- Lack of attention to 'tone,' patient emotions
- Private companies developing computer-based consent – will IRBs accept it?

When and where will patients review the video – alone or with educator?

http://www.ahrq.gov/funding/policies/informedconsent/index.html

IOM Workshop on Informed Consent, July 28, 2014

The AHRQ Informed Consent and Authorization Toolkit for Minimal Risk

Research. September 2009, Agency for Healthcare Research and Quality,
Rockville, MD. AHRQ Pub. No. 09-0089- EF.

### Research on Informed Consent Indicates

- Too much information creates confusion and discourages participation
- Shortened forms may be more likely to be read
- Simplified consent forms improved patient satisfaction but not comprehension
- Consent educator using repetition and teach back has promising results
- Timing is important; people may need a few days to mull it over

Discussion is Key!

IOM Workshop on Informed Consent, July 28, 2014

The AHRQ Informed Consent and Authorization Toolkit for Minimal Risk Research. September 2009, Agency for Healthcare Research and Quality, Rockville, MD. AHRQ Pub. No. 09-0089- EF.

http://www.ahrq.gov/funding/policies/informedconsent/index.html

<sup>&</sup>quot;Teach to Goal": Theory and Design Principles of an Intervention to Improve Heart Failure Self-Management Skills of Patients with Low Health Literacy.

Baker D.W., et al. <u>Journal of Health Communication</u>, Vol. 16, Iss. sup3, 2011

# Contact Us Through LACATS

Email: <u>Literacy@LACaTS.org</u>

- or -

Visit the Health Literacy Core Website:

https://lacats.pbrc.edu/key-components/health-literacy-core/

Give us a Call or Request a Consult.



Terry Davis, Ph.D. Health Literacy Core Director LSUHSC Shreveport



Connie Arnold, Ph.D.

Health Literacy Core Co-Director
LSUHSC Shreveport